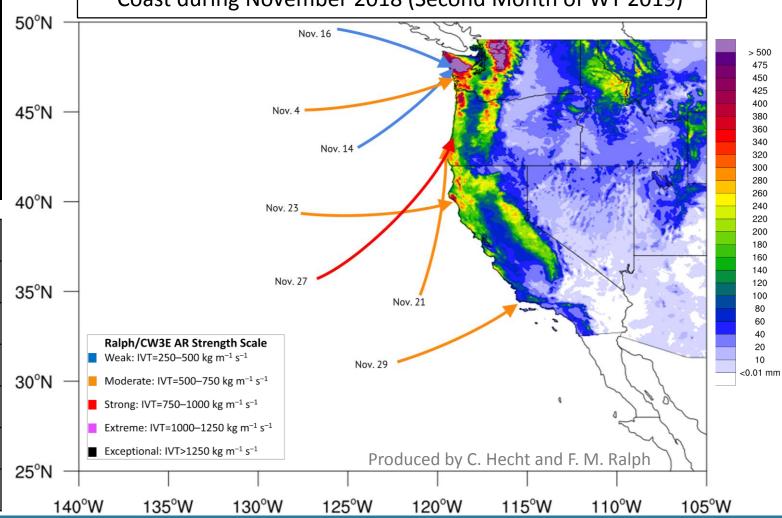
Water Year 2019: November Atmospheric Rivers



| AR Strength | AR Count |
|-------------|----------|
| Weak | 2 |
| Moderate | 4 |
| Strong | 1 |
| Extreme | 0 |
| Exceptional | 0 |

| Regions Impacted by Each AR | |
|-----------------------------|---------------|
| State/Region | AR Conditions |
| Washington | 6 |
| Oregon | 5 |
| Northern CA | 5 |
| Central CA | 5 |
| Southern CA | 3 |

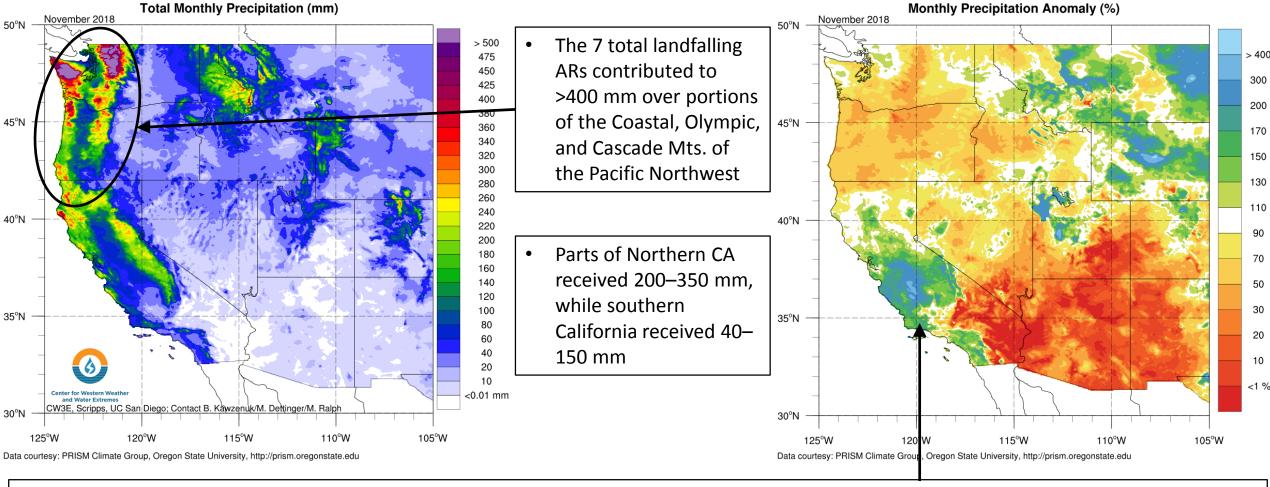
• **Seven** atmospheric rivers made landfall over the U.S. West Coast during November 2018 (Second Month of WY 2019)





November 2018 Precipitation



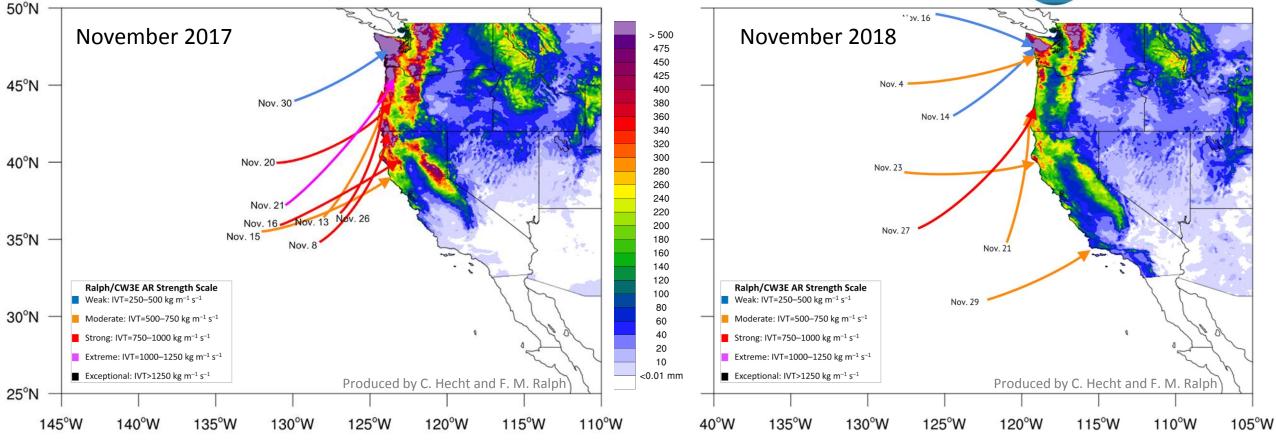


- While the PNW Received the most precipitation, only Central and Coastal Southern CA received above normal precip. for the month of Nov.
- The Northern Cascades and Olympic Mountains in Washington were the only locations in the Pacific Northwest (PNW) that were above or slightly above normal for the month of November



November 2018 Compared to November 2017



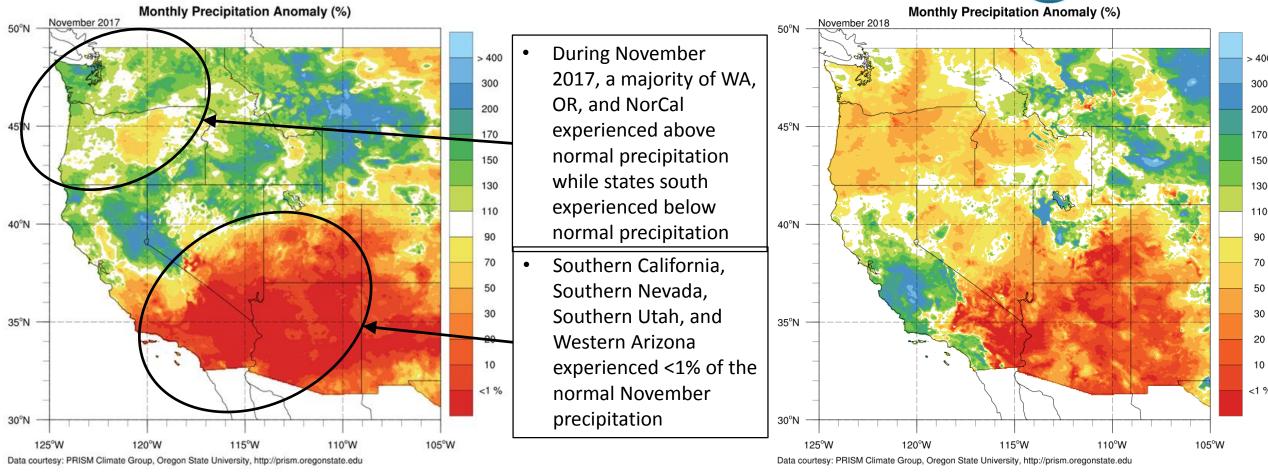


- November 2017 experienced one more landfalling AR compared to November 2018
- November 2017 also had 4 strong and 1 extreme AR, whereas November 2018 only had one strong and no extreme ARs
- The ARs during Nov. `17 were all strongest over the PNW/NorCal and a majority of ARs exhibited a southwesterly orientation
- These factors resulted in higher precipitation accumulations over the Cascade, Coastal, Olympic, and Northern Sierra Nevada Mountains of the PNW and Northern California during Nov. '17



November 2018 Compared to November 2017

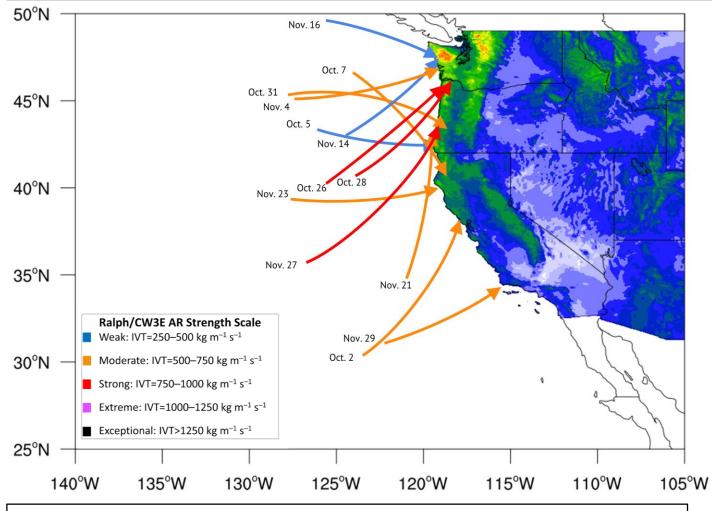




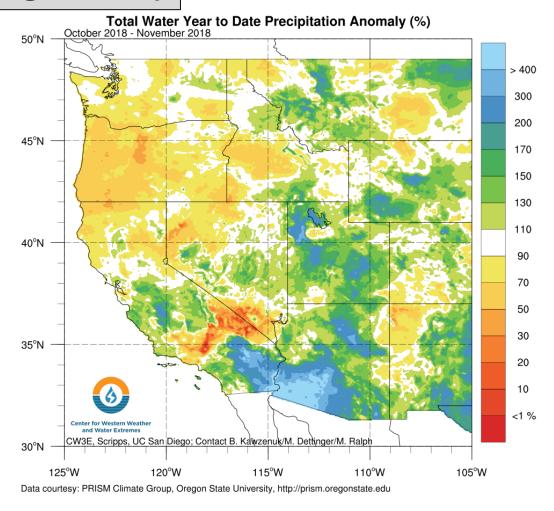
- When comparing this November to last November, there was essentially a reversal in the pattern of monthly precipitation anomalies
- Central and Coastal Southern CA received above normal precipitation, while a large portion of Northern CA was above or near normal
- Most of the Pacific Northwest, except the Olympic and Northern Cascades, was below normal for the month of November 2018



Water Year to Date Summary (Oct. through Nov.)



- The 7 ARs that made landfall during November 2018 brings the Water Year total to 13 (3 Weak, 7 Moderate, and 3 Strong)
- The total number that made landfall through November 2017 was also
 13 (3 Weak, 2 Moderate, 6 Strong, and 2 Extreme)



- Through November 2018, A majority of WA and Or have received below normal WY to Date Precipitation
- Central and Southern CA, Southern NV, UT, and AZ have received above normal WY to Date Precipitation